# **Economical Series Service Door**

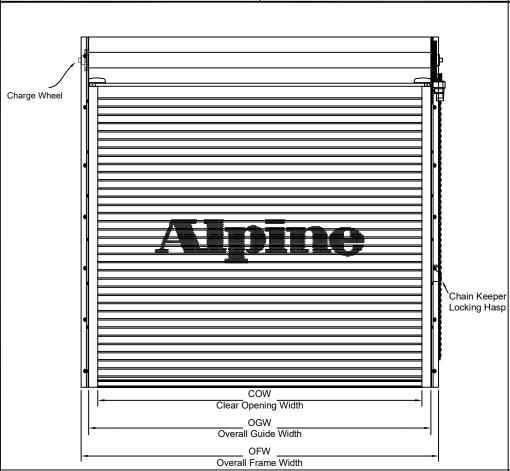
# 4" Curve Slat

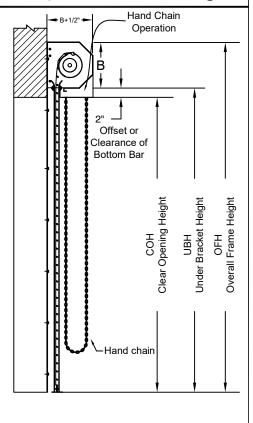




Hand Chain Operated Face of Wall Mounted

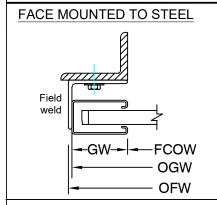
Page #: Page 1

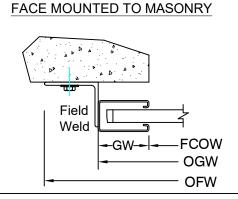


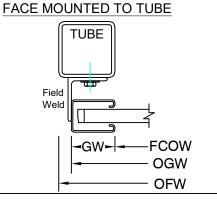


### **COIL SIDE ELEVATION**

### **VERTICAL SECTION**







### **GUIDE SECTION**

#### Notes:

1. See page 2 for more options.

| SALES REP.: |  |
|-------------|--|
| CUSTOMER:   |  |
| JOB NAME:   |  |
| NUMBER:     |  |

OVERHEAD DOORS, INC.
8 HULSE RD. E. SETAUKET, N.Y. 11733
TEL: (631)473-9300 FAX: (631)642-0800
© COPYRIGHT January 2021
www.alpinedoors.com

# **Economical Series Service Door**

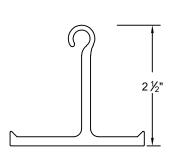
## 4" Curve Slat






Motor Operated Face of Wall Mounted

Page #: Page 2

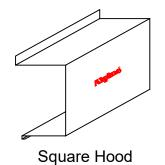


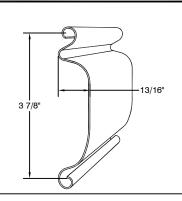


### **BOTTOM BAR DETAIL**

## **GUIDE DETAIL**







HOOD SHAPES AVAILABLE FOR THIS DOOR

**CURTAIN** 

Call your Alpine representative for additional options and safety products to help find the best Alpine door to suit your needs.

