Economical Series Service Door


4" Curve Slat

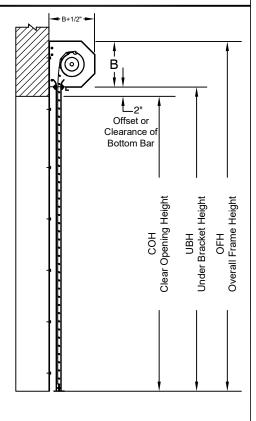




Push Up Operated Between Jamb Mounted

Page #: Page 1

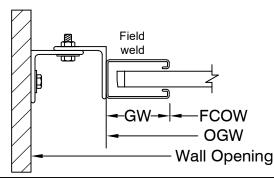




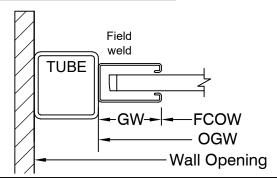
COIL SIDE ELEVATION

VERTICAL SECTION

BETWEEN JAMB MOUNTED (PACKOUT)



BETWEEN TUBE MOUNTED



GUIDE SECTION

N	otes:	
I۷	ULCS.	

1. See page 2 for more options.

SALES REP.:
CUSTOMER:
JOB NAME:
NUMBER:

Manufactured by:



OVERHEAD DOORS, INC.

8 HULSE RD. E. SETAUKET, N.Y. 11733

TEL: (631)473-9300 FAX: (631)642-0800

© COPYRIGHT January 2021

www.alpinedoors.com

Economical Series Service Door

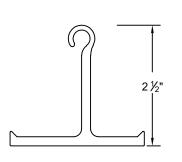
4" Curve Slat






Motor Operated Face of Wall Mounted

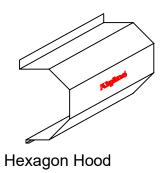
Page #: Page 2

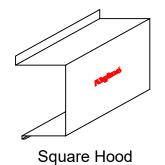


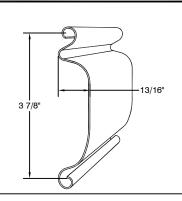


BOTTOM BAR DETAIL

GUIDE DETAIL







HOOD SHAPES AVAILABLE FOR THIS DOOR

CURTAIN

Call your Alpine representative for additional options and safety products to help find the best Alpine door to suit your needs.

