Economical Series Vision Door

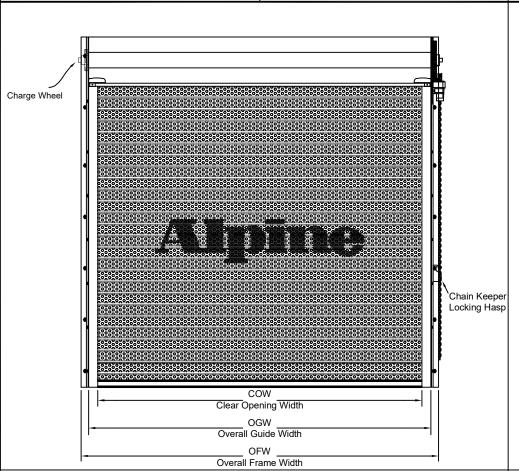
Perforated 4" Curve Slat

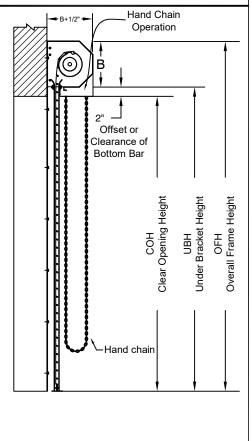




Hand Chain Operated Between Jamb Mounted

Page #: Page 1

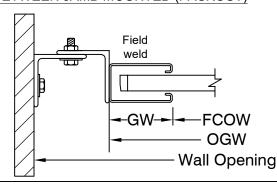




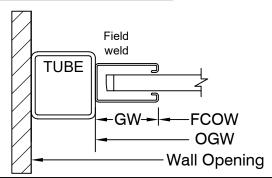
COIL SIDE ELEVATION

VERTICAL SECTION

BETWEEN JAMB MOUNTED (PACKOUT)



BETWEEN TUBE MOUNTED



GUIDE SECTION

N	o	łΔ	0	•
I١	U	にこ	J	

1. See page 2 for more options.

SALES REP.:
CUSTOMER:
JOB NAME:
NUMBER:

Manufactured by:

OVERHEAD DOORS, INC.

8 HULSE RD. E. SETAUKET, N.Y. 11733
TEL: (631)473-9300 FAX: (631)642-0800
© COPYRIGHT January 2021
www.alpinedoors.com

Perforated 4" Curve Slat **Economical Series Vision Door Motor Operated** Face of Wall Mounted Page #: Page 2 2 1/2" **GUIDE DETAIL BOTTOM BAR DETAIL** 13/16" 3 7/8"

Square Hood

HOOD SHAPES AVAILABLE FOR THIS DOOR

Hexagon Hood

3 7/8"

CURTAIN

Call your Alpine representative for additional options and safety products to help find the best Alpine door to suit your needs.

