Insulated Doors IMB-V9 Slat Hand Chain Operated Face of Wall Mounted Page #: Page 1 Hand Chain Operation \odot Charge Wheel Offset or Clearance of **Bottom Bar** UBH Under Bracket Height Chain Keeper Locking Hasp Hand chain COW Clear Opening Width OGW Overall Guide Width OFW Overall Frame Width **COIL SIDE ELEVATION VERTICAL SECTION FACE MOUNTED TO STEEL** FACE MOUNTED TO MASONRY FACE MOUNTED TO TUBE Wall Opening Wall Opening Wall Opening . Width Width Width COW COW COW **GUIDE SECTION** SALES REP.: Manufactured by: Notes: CUSTOMER: 1. See page 2 for more options. JOB NAME: DOORS, INC. OVERHEAD E 8 HULSE RD. E. SETAUKET, N.Y. 11733 TEL: (631)473-9300 FAX: (631)642-0800 NUMBER: © COPYRIGHT January 2021

Insulated Doors

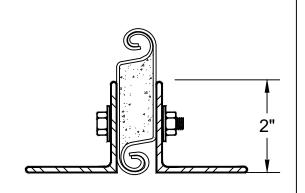
IMB-V9 Slat



Motor Operated Face of Wall Mounted

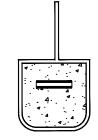
Page #:

Page 2







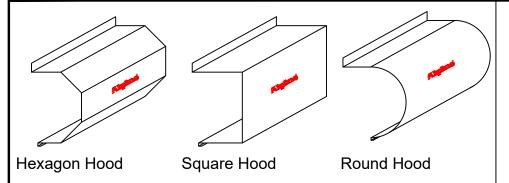


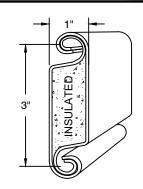
Neoprene Astragal Pneumatic Sensing Edge

Electric Sensing Edge

BOTTOM BAR DETAIL

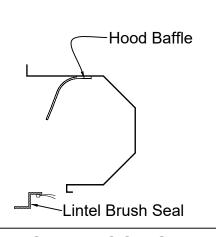
OBSTACLE EDGES AVAILABLE

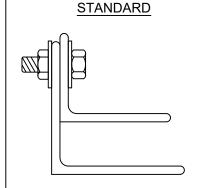


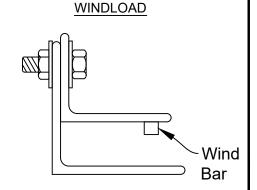


HOOD SHAPES AVAILABLE FOR THIS DOOR

CURTAIN







OPTIONAL HOOD SEAL

GUIDE DETAILS

Call your Alpine representative for additional options and safety products to help find the best Alpine door to suit your needs.

Manufactured by: DOORS, INC. 8 HULSE RD. E. SETAUKET, N.Y. 11733 TEL: (631)473-9300 FAX: (631)642-0800 © COPYRIGHT January 2021